





Power Cube® SA/400 series



Save

Wideband Medium-High Frequency **50** kW/**25** kW/**12.5** kW Green Generators

Features / Benefits



- HIGH POWER OUTPUT
- HIGH LEVEL OF PERFORMANCE with minimal operating costs
- AUTOMATIC TRACKING & BEST OPTIMIZATION TO LOAD
- CONSTANT, REPEATABLE POWER GENERATION via microprocessor control
- MINIMUM COOLING WATER FLOW REQUIRED
- HIGH SAFETY: output insulation from the mains
- HIGHLY INTEGRATED with a small footprint
- USER FRIENDLY OPERATIONS through graphical touch-screen interface
- STAINLESS STEEL CASING
- COMPLIANT with Electrical Safety and Electromagnetic Compatibility Regulations



POWER CUBE **50SA/400** GENERATOR





The **Power Cube SA/400 Generator Series** is a high power Induction unit in a very compact size with embedded advanced microprocessor based control software and state-of-the-art electronics.

This allows very **high efficiencies (>96%) under a wide variety of workload conditions** while maintaining precise, stable and repeatable output power.

SA/400 Generators Series

For more than 30 years CEIA has been manufacturing Inductive Heating Systems, achieving great experience in the field, and carrying out continuous R&D activities.

The SA/400 Generators and Network Matching (Heating Head) hardware design combined with a state-of-the-art power and control electronics allow an extremely high conversion efficiency and therefore a high reliability and low operating costs.

The embedded microprocessor control system is based on a wide feedback signals network, that allows a fine coil voltage and current control, and guarantees the consistency and accuracy of output power generation, suitable for highly repeatable production processes.

All the CEIA Generators are equipped with an isolation transformer that separates the coil output from the power supply line guaranteeing a high level of operator safety.

Automatic Output Matching to Wide Load Impedance

The SA/400 Generators adaption system to the load is fully automatic. The operator does not have to carry out any type of mechanical operation on the Generator or on the Heating Head.

This function selects the best Generator parameters, maximizing conversion efficiency at each set point power. This reduces the set up time and associated costs. Furthermore, during operation, a continuous and real time automatic tracking of the output matching is carried out in order to always meet the set point power even in case of workload condition changing. (i.e. heating temperature over curie point). This provides for the greatest possible efficiency during the entire heating cycle.

The SA Series Generators are therefore ideal for industrial production processes, where the maximum reliability, repeatability and output power accuracy are required together with wide load matching flexibility, fast set-up and low operation costs.

Friendly Human Machine Interface

A wide 7" high-resolution touch screen panel allows the operator to access programming function parameters quickly. All the process parameters are continuously displayed on the Main screen:

- Coil Voltage
- Coil Current
- · Output Power Setting and Real time Reading
- · Temperature Setting and Real time Reading
- Cooling Water Temperature and Flow
- Working Cell (Recipe)
- Generator Status (Alarm)



MAIN SCREEN

Modular and Configurable System

The Power Cube SA/400 Generator Series, due to its unique modular design, is available in **several configurations to satisfy different user requirements**.



Models

12.5 kW generator

Configurations

with single heating head output

12.5 kW generator

with dual alternative heating heads output

Double 12.5 kW generators

with dual simultaneous heating heads output

25 kW generator

with single heating head output

25 kW generator

with dual alternative heating heads output

Double 25 kW generators

with dual simultaneous heating heads output

50 kW generator

with single heating head output

Power Cube **12.5 SA/400**

Power Cube **12.5 SA/400-2H**

Power Cube 2x12.5 SA/400

Power Cube 25 SA/400

Power Cube 25 SA/400-2H

Power Cube **2x25 SA/400**

Power Cube 50 SA/400



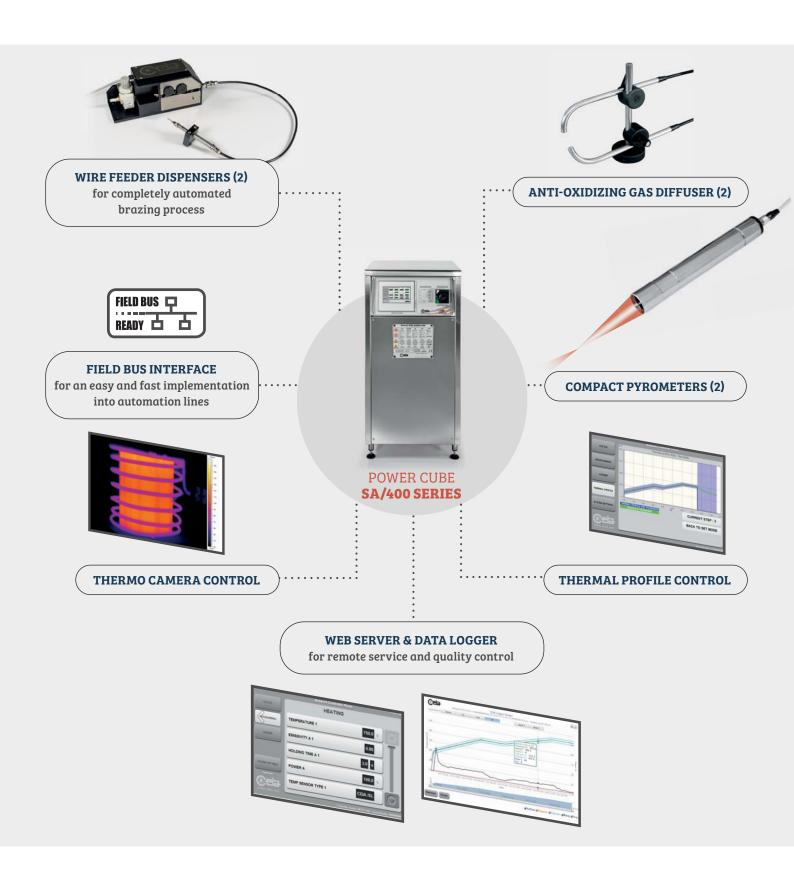


POWER CUBE 25SA/400 GENERATOR

Advanced Control and Interface Functions

The Power Cube SA/400 Generator Series, **equipped with advanced built-in controller**, includes the following CEIA accessories/options **for an accurate control of the process**.

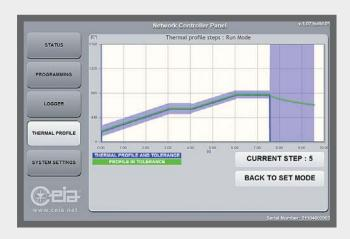




Thanks to the **Thermal Profile Monitoring** software, coupled with the **SH/SLE Optical Pyrometers**, the user is now able to set specific temperature profiles, monitor and certify the heating process of each production item.

Thermal Profile Management and Monitoring

- Up to 20 Programmable Temperature and Time Segments per Process
- Up to 100 different storable processes
- Maximum Power Output Programmable for Each Individual Segment
- Temperature Tolerance Window Programmable for Each Individual Segment
- Out-of Tolerance and End-of-Cycle Outputs for Each Process



 Real-time Thermal Profile screen, combined with Web server and Data Log option

Wire Feeder Control

- Control up to two independent Wire Feeders, one for each heating station
- · Control parameters:
 - Quantity and speed of wire feeding
 - Quantity and speed of wire rewind
 - Activation time of alloy feeding



Tin Soldering Control

- · Optimized version for tin soldering
- Same features as the wire feeder control with the added special features

SPECIAL FEATURES

- Management of the automatic use of two wire feeders on the same piece to braze.
- Management of emissivity change (emissivity A and B) during the heating process
- Management of the brazing process without temperature control (heating time and two levels of programmable power)
- Management of the automatic use of two Wire Feeders on the same piece to braze, during the working mode "Thermal Profile" (only if the TP option is active).

The Power Cube SA/400 Series is equipped with **integrated Data Log and Web Server system.** It is possible to perform automatic data storage, for a proper process quality control, monitoring heating temperatures, output power, frequency, voltage and inductor current.

An Ethernet TCP/IP port allows access to the internal web server of the generator for remote programming settings and interface with SCADA / DCS systems.

Integrated Web server and Data Log System

- Integrated Webserver with 2-port 100base-T Ethernet switch
- No client software required, only a web browser
- · Zero configuration network for simple setup
- Built-in Rich Internet Application (RIA) for Status
 Monitoring, Remote Programming, Logging and Thermal
 Profile Management
- Internal storage capacity for more than 100,000,000 data samples



2013-03-12 14:51:22:759
Temperature C: 491.6
SetPoint C: 492.3
Diagnosis: 0
Tollerance+ C: 512.3

Tollerance-°C: Power %: 16

Data Logger screen

Field Bus Management


- Management and control of the heating process via Field Bus protocol:
 - ▶ Profinet
 - ▶ EtherCAT
 - ► EtherNet / IP
 - Others upon request (DeviceNet, Profibus, CANopen, CC-Link, CompoNet, ControlNet, Modbus-RTU or TCP, SERCOS III)
- Field Bus and Network compliance certification available upon request





Thermocamera Control

- Interface with Thermocamera via a direct Ethernet connection on the Master Controller v3+
- Management of up to two independent zones of interest [ROI # 1 and ROI # 2].
- Ideal for temperature control on large surfaces or in applications where the location of the hot spot moves during the heating process (Max Temperature Spot Automatic Tracking)
- Simultaneous measurement and control of two different areas used to prevent over heating



The Power Cube SA/400 Series is equipped with two standard connectors which allow **easy and reliable connections of all the INPUT and OUTPUT signals** of the generator.

Input / Output Connections


The Power Cube SA/400 Series is equipped with two standard connectors which allow easy and reliable connections of all the INPUT and OUTPUT signals of the generator:

- Pyrometers
- Digital I/O
- Analog I/O
- Ethernet
- Field Bus
- Wire feeders



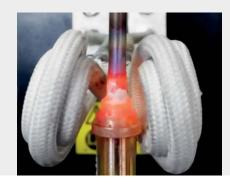
Examples of Application







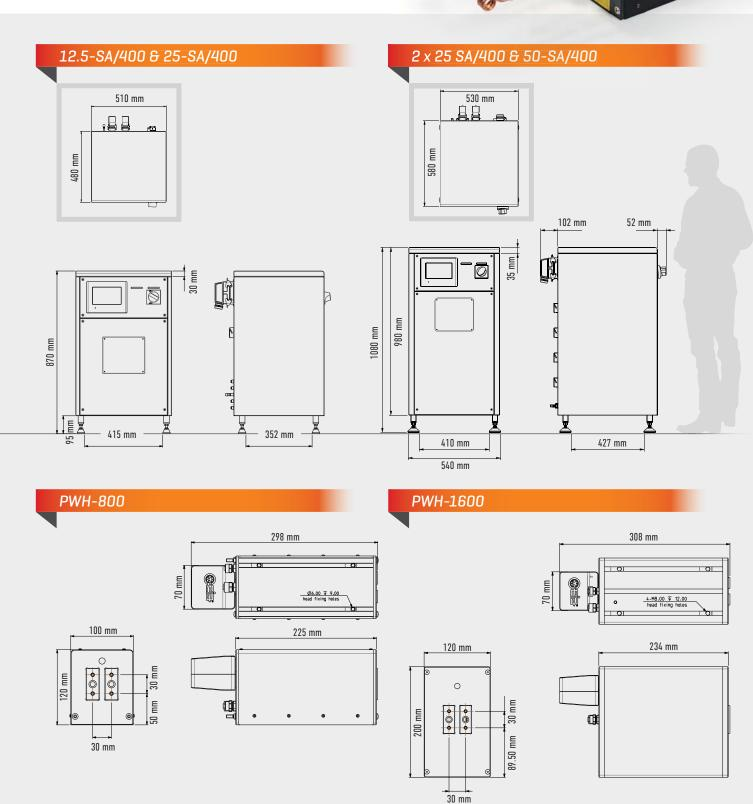




Generators & Heating Heads

DIMENSIONS





Generators & Heating HeadsSPECIFICATIONS

GENERATOR		12.5 SA/400	12.5 SA/400-2H	2 x 12.5 SA/400	25 SA/400	25 SA/400-2H	2 x 25 SA/400	50 SA/400	
POWER SUPPLY AND POWER	Max. input power	12.5 kW	12.5 kW	2 x 12.5 kW	25 kW	25 kW	2 x 25 kW	50 kW	
	Max. power at inductor	1000 kVAR	1000 kVAR	2x 1000 kVAR	2000 kVAR	2000 kVAR	2x 2000 kVAR	2000 kVAR	
	Power supply	400 Vac ±10%, three-phase - 50 Hz / 60 Hz, no neutral							
	Input current		max; tors 10 mm² (min)	46A max; external conductors 10 mm² (min)			85A max; external conductors 10 mm² (min)		
FREQUENCY RAN	IGE				100 kHz 400 kHz				
COOLING	Water cooling	Direct off-take from mains at recommended pressure of approx. 4 bar (min. 2 bar, max. 8 bar)							
	system	Minimum flow rate: • Generator: 2,5 litres per minute • Heating coil: 2 to 10 litres per minute, depending on the coil used							
		Water temperature at inlet: from ambient temperature to 45°C (non condensing)							
OPERATING MOD	Е			Со	ntinuous operation				
CONTROL MODE			Aut	tomatic (controlled	by a CEIA control a	and monitoring unit)			
CONTROL AND MONITORING		Automatically stabilized heating power (not influenced by power supply voltage variations)							
SELF-	Visual and	Monitoring of cooling water temperature and flow							
DIAGNOSTICS	acoustic fault signal	Monitoring for short-circuits in the heating conductor							
		Internal fault							
		Monitoring of inductor dimensioning							
		Monitoring of the heating head connection							
			Monitoring of the power supply voltage value						
OPERATING CONDITIONS	Operati	ng temperature: + 5	°C to + 55 °C • Sto	rage temperature: -	20 °C to + 70 °C •	Relative humidity: 0	- 95% (non conden	sing)	
IP PROTECTION I	DEGREE				IP54				
WEIGHT		74 kg	79 kg	98 kg	97 kg	106 kg	170 kg	170 kg	
SAFETY FEATURES		Galvanic isolation from the mains supply voltage							
		Complies with applicable international standards for Floetrical Safety (EN 60207-1)							

Complies with applicable international standards for Electrical Safety (EN 60204-1) and Electromagnetic Compatibility (EN 61000-6-2, EN 61000-6-4)

HEATING HEAD	PWH-800	PWH-1600
WEIGHT	6.6 kg	12.6 kg
IP PROTECTION DEGREE	IP54	IP54

SH/SLE Compact Optical Pyrometers

CEIA offers a wide range of infrared optical sensors, equipped with low-intensity LED aiming, which covers an **operating temperature range from 80°C to 2200°C**.

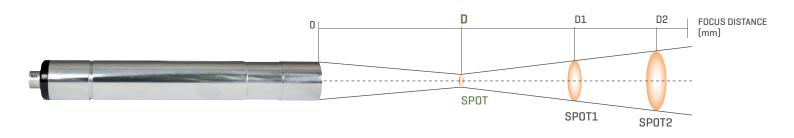
Features

- Adjustable emissivity from 0.1 to 1 (SH15/SLE series)
- High Accuracy
- High-Speed
- Very Compact design
- Temperature measurement independent from metal emissivity (SH2C/SLE series)
- Available with different focus distance and aiming spot size
- LED aiming light
- Supplied with Calibration Report traceable to Certified International Standards
- AISI 304 Stainless Steel Construction



SH15/SLE-550-D1 SH15/SLE-550-D2 SH15/SLE-550-D3 SH15/SLE-550-D4 SH2C/SLE

	011E/01E	SH2C/SLE					
	SH15/SLE	Single-color mode	Dual-color mode				
TEMPERATURE RANGE	80 2000°C	300 2200°C	600 2200°C				
TEMPERATURE RESOLUTION	0.1 °C (up to 999.9 °C) 1 °C (above 1000 °C)	0.1 °C (up to 999.9 °C) 1 °C (above 1000 °C)	0.1 °C (up to 999.9 °C) 1 °C (above 1000 °C)				
EMISSIVITY RANGE	0.1-1.0	0.1-1.0	N/A				
RESPONSE TIME		100 uS Time Constant					
UNCERTAINTY	± 0,3% of reading in °C. lied with calibration report traceable to certifie	d International Standards					
MEASUREMENT SPOT AIMING	High Definition, 620 nm wavelength led beam						
INTERNAL DIGITAL	Offset and Range Calibration Parameters						
CONTROLS	Environmental Temperature Measurement and Correction						
	Automatic Gain Range Selection						
POWER SUPPLY	+/-15 V - +10/-5 mA, directly supplied by CEIA Controllers						
CONNECTION CABLE	Diameter 4.8 mm x Length 1.5 4 6 9 m						
HOUSING	AISI 304 Stainless Steel						
WEIGHT		100 g					
PROTECTION CLASS		IP54 (IP65 upon request)					
OPERATING TEMPERATURE		0 °C to + 65 °C					
STORAGE TEMPERATURE		- 25 °C to + 70 °C					
CONFORMITY	Complies with applicable inter	national standards for Electrical Safety and Elec	ctromagnetic Compatibility (EMC)				



Model Configuration and Optics Data

MODEL	Close-up lens	D distance (mm)	Spot diameter (mm)	D1 distance 1 (mm)	Spot 1 diameter (mm)	D2 distance 2 (mm)	Spot 2 diameter (mm)
SH15/SLE-550-D1 80 700°C	none	550	12.5	1000	36	2000	86
	CL240/SH15	240	4.5	500	24	1000	63
	CL120/SH15	120	2.5	250	19	500	52
	CL60/SH15	60	0.5	150	18.5	300	51
	none	550	4.5	1000	21	2000	57
SH15/SLE-550-D2	CL240/SH15	240	1.5	500	18	1000	51
120 900°C	CL120/SH15	120	1	250	17	500	46
	CL60/SH15	60	<0.4	150	19	300	50
	none	550	2	1000	16.5	2000	47
SH15/SLE-550-D3 200 1600°C	CL240/SH15	240	0.6	500	16	1000	47
200 1000 0	CL120/SH15	120	<0.4	250	15	500	44
	none	550	2	1000	16.5	2000	47
SH15/SLE-550-D4 500 2000°C	CL240/SH15	240	0.6	500	16	1000	47
300 2000 0	CL120/SH15	120	<0.4	250	15	500	44
SH2C/SLE 300 2200°C	none	550	12.5	1000	36	2000	86
SH2C/SLE-240 300 2200°C	none	240	4.5	500	24	1000	63

SH15/SLE Applications

- ANNEALING
- HARDENING
- NORMALIZING

- BONDING
- HOT FORMING
- PREHEATING

- BRAZING
- LOCALIZED HEATING
 SINTERING

- CAP SEALING
- MELTING
- SHRINK FITTING


- CURING
- METAL GLASS
- TEMPERING

- FORGING
- SEALING
- TIN SOLDERING

- HARDENING, FORGING, BRAZING, SOLDERING
- NOBLE METALS MELTING AND PURIFYING

SH2C/SLE Applications

- WIRE/ROD MILL
- SILICON PROCESSING
- GLASS INDUSTRY GOB TEMPERATURE MEASUREMENT
- CEMENT INDUSTRY CLINKER TEMPERATURE IN ROTARY KILNS



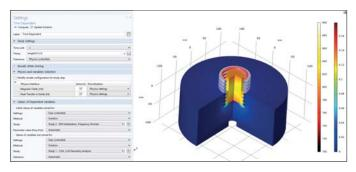






The CEIA Difference

Constant market share growth thanks to the recognized outstanding quality and reliability of the installed equipment




 Consolidated electromagnetic coil design and engineering capability



▶ ISO 17025 accreditation on Electromagnetic Testing



 Complete control and execution of the electronics manufacturing



- Highly automated and repeatable mechanical manufacturing processes
- Digital Factory Testing, accurate automated calibration and final individual certification of the delivered equipment









CEIA - Zona Ind.le 54, 52041 Viciomaggio - Arezzo (ITALY) **T** +39 0575-4181 • **F** +39 0575-418287 • **E** powercube@ceia-spa.com



